UNINSTALL GUIDE PROJECT SYNC SERVICE



Copyright © 2013-2019 www.thorapps.com

REFERENCES

This guide is part of ThorApps – Project Sync Service product documentation. We encourage you to click through the links below to learn about using the Project Sync Service app:

- 1. Installation Guide
- 2. Environment Setup Guide
- 3. User Guide
- 4. Purchasing Guide
- 5. Uninstall Guide (this document)

OVERVIEW

This document describes the steps to uninstall ThorApps Project Sync Service from a SharePoint Online farm. In this guide we will demonstrate:

- Removing ThorApps Project Sync Service from a SharePoint Online site collection
- Removing ThorApps Project Sync Service from a SharePoint Online App Catalog

PREREQUISITES

To follow this guide, you will need the following items:

- A computer with internet access
- SharePoint site collection administrator rights
- An understanding of basic SharePoint terminology and navigation



REMOVE THORAPPS PROJECT SYNC SERVICE APP FROM A SITE

COLLECTION

Open a web browser.

Navigate to the site collection containing ThorApps – Project Sync Service.


Click on the cog icon in the upper right and select "Site Contents".



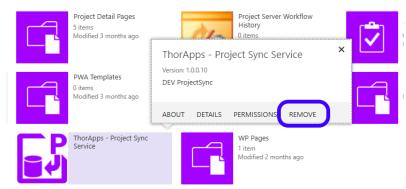
Hover over "ThorApps – Project Sync Service" icon.

Projects	Lists, Libraries, and other Apps			
upprovals iasks iimesheet lesources leports	add an app	Form Templates 0 items Modified 3 months ago	Project Detail Pages 5 items Modified 3 months ago	Project Server Workflow History O items Modified 3 months ago
EDIT LINKS	PWA Data Connections 357 items Modified 3 months ago	PWA Reports 204 items Modified 3 months ago	PWA Templates 0 items Modified 3 months ago	Shared Documents 1 item Modified 2 months ago
	Style Library 5 items Modified 3 months ago	TestList 0 items Modified 2 months ago	ThorApps - Project Sync Service	

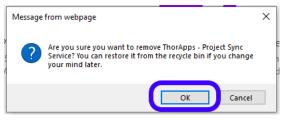
Click the ellipsis in the top right corner of the app icon tile.



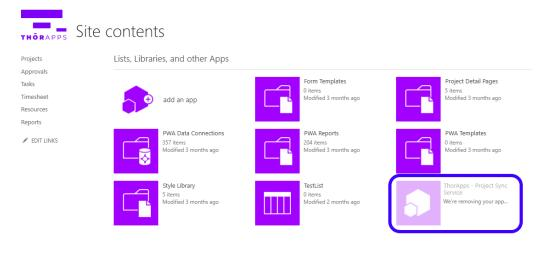
Click "Remove"



Click "OK" to confirm.



Wait for the app to be removed (this typically takes about a minute).



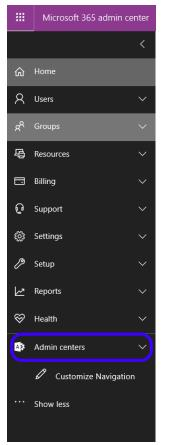


REMOVE THORAPPS PROJECT SYNC SERVICE FROM THE APP CATALOG

Open a new browser tab and login to <u>https://portal.office.com/</u> Click the "Admin" icon (you may be prompted to login again).



Expand the menu on the left and click "Admin centers" (you may need to click "Show All" to locate Admin centers).



Copyright © 2013-2019 www.thorapps.com

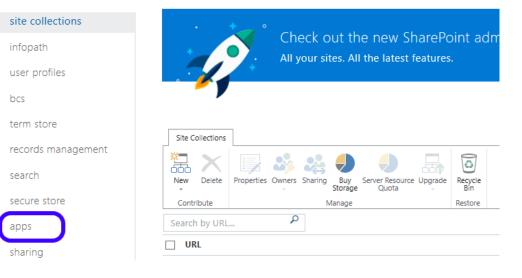


Under "Admin centers", select "SharePoint"

A	Admin centers	^
	Exchange ⊏	
	Teams 🗗	
	SharePoint 🗗	
	OneDrive 다	
	PowerApps 🗗	
	Security & Compliance 🗖	
	Azure Active Directory 🗖	
	Microsoft Search ⊏	

In the menu on the left, click "apps"

Classic SharePoint admin center



Copyright © 2013-2019 www.thorapps.com



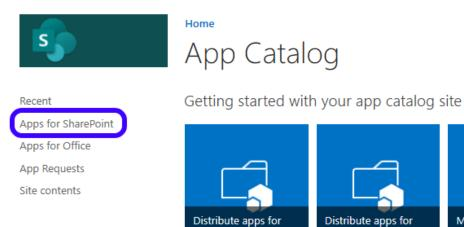


Click "App Catalog"

Classic SharePoint admin center

site collections	• Charle and the new Charle Daint a durin control
infopath	Check out the new SharePoint admin center All your sites. All the latest features.
user profiles	Air your sites. Air the latest reduites.
bcs	-)
term store	
records management	apps
search	App Catalog
secure store	Purchase Apps
apps	Purchase apps from the SharePoint Store.
sharing	Manage Licenses Manage licenses for apps purchased from the SharePoint Store.

Click "Apps for SharePoint"



SharePoint

Copyright © 2013-2019 www.thorapps.com



Office

Manage requests for

apps

Locate ThorApps – Project Sync Service and click the ellipsis (...) Click the next ellipsis and select "Delete".

Apps	s for SharePoint 🛛		
Apps for Office App Requests Site contents Product I		ttsync Shared with lots of people https://thorappsprojdevp	aid.sharepoint.com/sites/AppCatz

Click "OK" to confirm.



ThorApps Project Sync Service has now been removed from the App Catalog.

THANKS FOR USING THORAPPS

Here at ThorApps, we strive to produce the best applications possible, to create the best possible experience for the user. If you have any feedback on how we could improve our products, please let us know at info@thorapps.com.

Copyright © 2013-2019 www.thorapps.com

